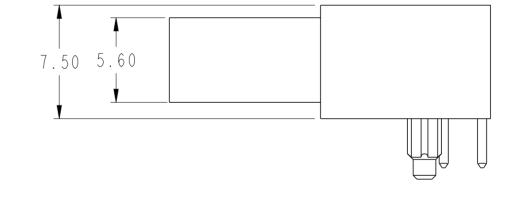


Pro/E File - REV C - 2009-06-09 2 3

spec ref	-			dr	Julia Wang		2014/04/10	proj	ection	N	1 M	size	scale	
tolerance std				eng	Julia Wang		2014/04/14		$\square$		V	A 2	4:	
ISO 406	I O L E F	KANCES U Vise spe	JNLESS ECIFIED	chr	-		-	$\forall$		-		ecn no	-	
ISO   0	OTHER			appr	Pei-Ming Zheng		2014/04/14	product	family			rel level	Rele	ased
		0.X	±0.50	C C		© ⊔D	CE BTB R		CEDTAC	ΊΓ	0 L			rev
surface /	linear	0.XX	±0.25			— III + III		ANL	CLITAC		ð	101291	42	
		0.XXX	±0. 3		Y	+ 8P					d v			Α
ISO I302	angular	0°	±2°	www.	fci.com	cat. no	).		Pro	oduct –	Customer	Drw	sheet I of	3
5			PDS	S: Rev :A			ST	ATUS:	Released		Pri	nted: Apr	14, 2014	



5	6	7	8

А

В

С

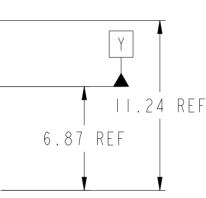
D

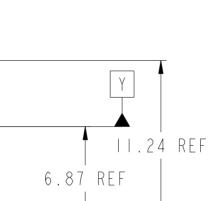
		2				3				4				5			
	CONTACT TYPE	TOP LAYER	i					PL	ABLE I Ated t	(HPCE HROUGH	/ SOLDER T/ -HOLE REQUIR	AILS) Ement	S			-	
	CONTACT TITL	DESCRIPTION -			LED AMET	HOLE TER		-	COPPE		TIN-LEAI THICKNES			TIN CKNESS		NISHED DIAMETER	
A	POWER & SIGNAL					.15 DR .15 DR			)25 - C )25 - C		0.005 - 0.	0   5		 - I.5um		+ -  . 0 + -  . 0	
		COPPER (SEE NOTE 8)	1.10	- . 6	(	.15 DR		0.0	)25 - C	0.050					0.94	. 0	
В																	
									X		13.26	•					
								2	54 TY	P 4	3.81						
С								AL — OR		P8-\	       P5−−7						
Ŭ						2.54		_IINE					]	Y	]		
							<u> </u>	<u> </u>							.24 REI	F	
							1.27				P1 ¦ P4-⁄		6	6.87 REF			
						ATED				/	¢ of datu	M X	Board	)	<u> </u>		
D						0.100	ZY	X		SEE TAE Type	BLE I, NOTE		EDGE	,			
											IO∭ Z Y X .56 REF ──						
									·								
						F	REC	ON	MFN	IDFI	D PCB		YO	UT			
E						•		• • • •				_,					
FC																	
FCI.																	
Copyright																	
5 F														spec ref tolerance s ISO 406	TOLE	RANCES UNLE WISE SPECIF	SS IED –
														surface	l linear	0.XX ±0	).50 ).25 ).3
														150 110	l linear	0.X ±0 0.XX ±0 0.XXX ±0	a).50

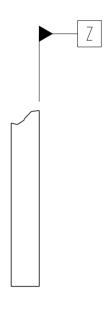
Pro/E File - REV C - 2009-06-09				
	2	3	4	

spec ref	-			dr	Julia Wang		2014/04/10	proj	ection	N	1M	size	scale	e
tolerance std				eng	Julia Wang		2014/04/14	$\square$	$\square$		/  V	A 2	4:1	
ISO 406	I ULEH OTHERV	KANCES U Vise spe	JNLESS ECIFIED	chr	-		-			-		ecn no	-	
ISO   0	VIILIU	INCL OIL		appr	Pei-Ming Zheng		2014/04/14	product	family			rel level	Rele	eased
		0.X	±0.50	C	Cì	°⊔D	CE BTB R/		CEDTAC	`    E	0 L			rev
surface	linear	0.XX	±0.25			– HP	CE DID NA	ANLY	CEFIAU	, L C	D D	101291	42	
$\vee$		0.XXX	±0. 3		IJ	+ 8P					d ≪			Α
ISO I302	angular	0°	±2°	www.	fci.com	cat. no	•		Pro	oduct -	Customer	Drw	sheet 2 of	f 3
5			PDS	5: <b>Re</b> v	v :A		ST	ATUS:F	Released		Pri	nted: Apr	14, 2014	









6

		8	

7

D

В

			2	3	4	
		HPCE PAR	T NUMBER (TABLE	2)		
А	PART NUMBER	T A I L T Y P E	HOLD-DOWN PEGS OPTION	DIM T ±0.25 TAIL LENGTH		
	10129142-001LF		YES	3.25		
	10129142-002LF	SOLDER	NO	5.25		
	10129142-003LF	TAIL	YES	2.60		
	10129142-004LF		NO	2.00		

В

С

D

**U** 

FCI.

Copyright

F

NOTES:

I. CONNECTOR MATERIALS:

HOUSING: HIGH TEMPERATURE THERMAL PLASTIC, BLACK UL 94V-0 COMPLIANT HIGH PERFORMANCE COPPER ALLOY. CONTACTS:

- CONTACT FINISH REF. GS-12-1125. 2.
- PRODUCT SPECIFICATION: GS-12-1125. 3.
- APPLICATION SPECIFICATION: GS-20-0388. 4.

PRODUCT MARKING (FCI - PART NUMBER & DATE CODE) ON HOUSING IN AREA SHOWN. 5.)

PACKAGING MEETS FCI SPECIFICATION GS-14-2272. 6.

HOUSING COMPONENT WILL WITHSTAND EXPOSURE TO 260°C PEAK TEMPERATURE FOR 60 SECONDS IN A CONVECTION, INFRA-RED, OR VAPOR PHASE REFLOW OVEN. 7.

COPPER PLATING THICKNESS IN CENTER OF VIA-HOLE CAN BE NO MORE THAN 0.003 LESS THAN OTHER AREAS. (8)

(9.) ALL HOLE SIZES ARE FINISHED HOLE SIZES.

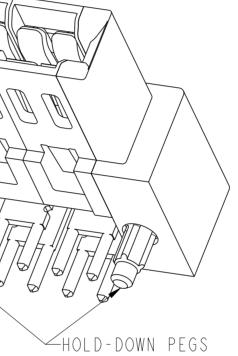
MOUNTING HOLES ARE UNPLATED  $\varnothing$  2.18 +/- 0.03 FOR SOLDER TAILS (|0)

Pro/E File - REV C - 2009-06-09				
	2	3	4	

5	6	7	8

В

D



spe	ec ref	-			dr	Julia Wang		2014/04/10	proj	ection	N	1M	size	scale	;
101	erance std				eng	Julia Wang		2014/04/14		$\square$	/	V	A 2	4:	
1	ISO 406	OTHERW	(ANCES U /ISE SPE	NCES UNLESS SE SPECIFIED		-		-	$\Psi$		-	ecn no		-	
	SO   0	<b>OTHER</b>			appr	Pei-Ming Zheng		2014/04/14	product	family			rel level	Rele	eased
			0.X	$\pm 0.50$	C		° ⊔D	CE BTB R/		CEDTAC	` I E	0 U			rev
sur	face	linear	0.XX	±0.25			— III + III		ANLY	CLITAC	, L L	5	101291	42	
	$\sim$		0.XXX	±0. 3		Y	+ 8P					d N			Α
	SO 1302	angular	0°	±2°	www.	fci.com	cat.no	).		Pro	oduct –	Customer	Drw	sheet 3 of	f 3
5	)			PDS	: Re	v :A		ST	ATUS:F	Released		Pri	nted: Apr	14, 2014	